

Asymmetrical Horn TP Antenna

HORN ANTENNA WITH TWISTPORT[™] CONNECTOR

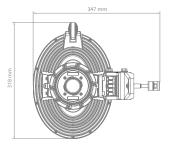
Asymmetrical Horn TP Antenna combines the best of both worlds - high gain of a traditional sector antenna and zero side lobes of a horn. Its radiation pattern is wide in azimuthal and narrow in elevation plane, greatly improving coverage planning options. Asymmetrical Horn TP Antenna exceeds the traditional patch sector antenna thanks to high stability of gain and radiation pattern in the whole band of operation. Outstanding noise rejection and precision of radiation pattern favors Asymmetrical Horn TP antenna for high-density AP clusters, in sprasely populated areas and dense co-location sites.

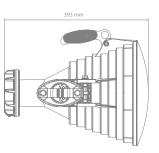
Asymmetrical Horn TP Antenna features our revolutionary TwistPort[™] connector - a patentpending twist-and-lock waveguide port. TwistPort[™] is virtually lossless and embodies a complete shift of paradigm in wireless network scalability and convenience of deployment. Asymmetrical Horn TP Antenna supports a wide range of third party mainstream radios with our TPA TwistPort[™] Adaptor.

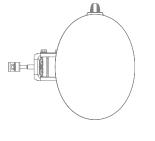
TECHNICAL DATA

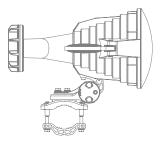
Antenna Connection	TwistPort [™] - Quick Locking Waveguide Port
Antenna Type	Horn
Materials	UV Resistant ABS Plastic, Polycarbonate, HDPE, Aluminium, Stainless Steel
Enviromental	IP55
Pole Mounting Diameter	22-80 mm
Temperature	-35°C to +55°C (-31°F to +131°F)
Wind Survival	160 km/hour
Mechanical Tilt	± 25°
Weight	6.5 Kg / 14.3 lbs – single unit* 7.0 Kg / 15.4 lbs – single unit incl. package*
Single Unit	Retail Box: 41.2 × 40.0 × 40.0 cm*

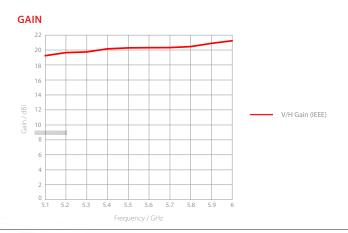
PRODUCT DIMENSIONS











RF elements® and TwistPort™ are trademarks of RF elements s.r.o., Humenne, Slovakia. All rights of respective trademark owners reserved. © RF elements 2018

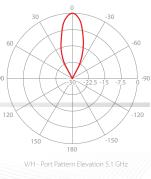
PERFORMANCE

Frequency Range	5180 - 6000 MHz
Gain	20.5 dBi
Azimuth Beam Width -3 dB	H 21°/V 21°
Elevation Beam Width -3 dB	H 15°/V 15°
Azimuth Beam Width -6 dB	H 30° / V 30°
Elevation Beam Width -6 dB	H 20° / V 20°
Front-to-Back Ratio	35 dB

AZIMUTH PATTERN



ELEVATION PATTERN



*Subject to chang

1/1 ASYMMETRICAL HORN ANTENNAS Rev NOV-2018

www.rfelements.com